# ST290 Data Display - quick reference quide

# **ST290 Data Display Alarm pages**

### Alarm pages enable you to set alarm modes & thresholds

#### You can use alarm pages to:

- Set the operating mode of each Alarm, either OFF, ON or for operation with an Auxilliary (external) alarm unit.
- Set the threshold of each Alarm, to define when the Alarm will operate.

Note: Where examples are required, this guide uses the High Apparent Wind Angle Alarm. The principles are valid for all Alarms.

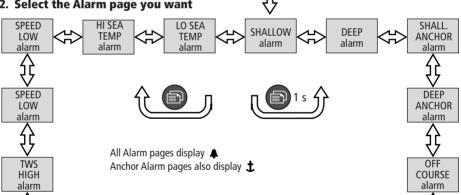
### **How to see Alarm pages**



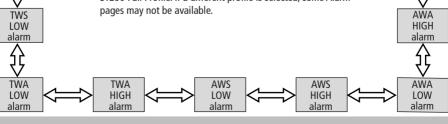


**Note:** This example shows how to see FAVORITE pages in the upper display area. The same principles are valid for the lower display area.

#### 2. Select the Alarm page you want



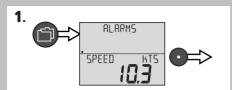
**Note:** This illustration shows the Alarm pages available in an ST290 Full Profile. If a different profile is selected, some Alarm

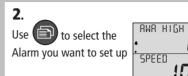


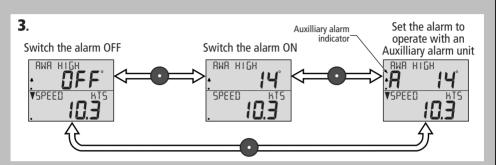
Raymarine

# **ST290 Data Display Alarm pages**

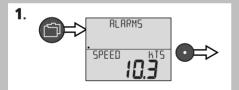
### **How to set the Alarm mode**



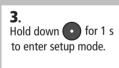




# **How to adjust Alarm levels**



Use to select the Alarm you want to set up





Use or vote to set the alarm value you want



**5.** Hold down of for 1 s to leave setup mode and save the alarm value you have set.



6.

Repeat steps 2 to 5 for each Alarm you want to set up.

D6306

Document number: 86085-1

Use with: ST290 Instrument System Owner's Handbook

Date: 15 May 2003

